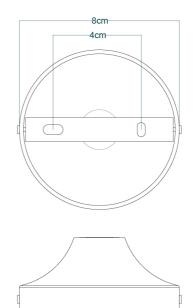


MLWL405ANTBRSCL **Antique Brass** 



MATERIAL	Brass   Glass
HEIGHT	50cm   19.69"
WIDTH   DIAMETER	30cm   11.81"
LENGTH   PROJECTION	42cm   16.54"
WEIGHT	1.6kg   3.53lb
LAMPHOLDER	E27
MAX WATTAGE	40W
VOLTAGE	220/240v
IP RATING	IP20
CLASS PROTECTION	1
SHADE	GL136
FLEX   BAR   CHAIN LENGT	n/a
CABLE TYPE	-

FIXING BRACKE MLWB03 | Antique Brass









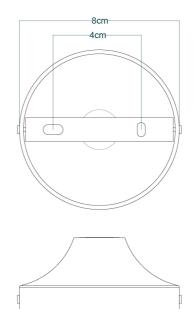


MLWL405ANTSLVCL Antique Silver



MATERIAL	Brass   Glass
HEIGHT	50cm   19.69"
WIDTH   DIAMETER	30cm   11.81"
LENGTH   PROJECTION	42cm   16.54"
WEIGHT	1.6kg   3.53lb
LAMPHOLDER	E27
MAX WATTAGE	40W
VOLTAGE	220/240v
IP RATING	IP20
CLASS PROTECTION	1
SHADE	GL136
FLEX   BAR   CHAIN LENGT	n/a
CABLE TYPE	-

FIXING BRACKE MLWB03 | Antique Silver





Product Notes





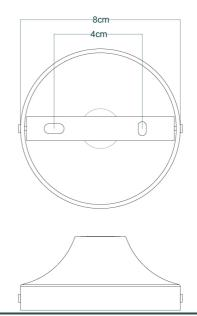


### MLWL405POLBRSCL Polished Brass



MATERIAL	Brass   Glass
HEIGHT	50cm   19.69"
WIDTH   DIAMETER	30cm   11.81"
LENGTH   PROJECTION	42cm   16.54"
WEIGHT	1.6kg   3.53lb
LAMPHOLDER	E27
MAX WATTAGE	40W
VOLTAGE	220/240v
IP RATING	IP20
CLASS PROTECTION	1
SHADE	GL136
FLEX   BAR   CHAIN LENGT	n/a
CABLE TYPE	-

#### FIXING BRACKE MLWB03 | Polished Brass









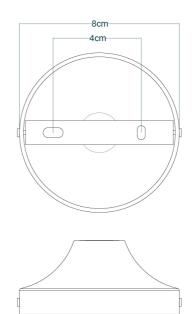


### MLWL405SATBRSCL Satin Brass



MATERIAL	Brass   Glass
HEIGHT	50cm   19.69"
WIDTH   DIAMETER	30cm   11.81"
LENGTH   PROJECTION	42cm   16.54"
WEIGHT	1.6kg   3.53lb
LAMPHOLDER	E27
MAX WATTAGE	40W
VOLTAGE	220/240v
IP RATING	IP20
CLASS PROTECTION	1
SHADE	GL136
FLEX   BAR   CHAIN LENGT	n/a
CABLE TYPE	-

### FIXING BRACKE MLWB03 | Satin Brass





Product Notes



