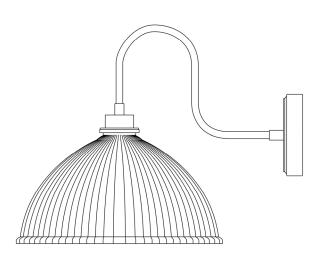


MLBWL054ANTBRSCL

Antique Brass







| MATERIAL | Brass Glass |
|--------------------------|---------------|
| HEIGHT | 39cm 15.35" |
| WIDTH DIAMETER | 30cm 11.81" |
| LENGTH PROJECTION | 42cm 16.54" |
| WEIGHT | 2.7KG |
| LAMPHOLDER | E27 x 1 |
| MAX WATTAGE | 6.5W x 1 |
| VOLTAGE | 220/240v |
| IP RATING | 65 |
| CLASS PROTECTION | II |
| SHADE | GL025 GLWP01 |
| FLEX BAR CHAIN LENGT | n/a |
| CABLE TYPE | - |

Fixing Bracket MLWB17 | Antique Brass









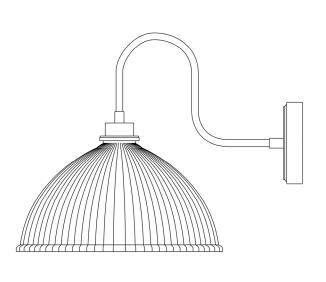


MLBWL054ANTBRSOP

Antique Brass







| MATERIAL | Brass Glass |
|--------------------------|---------------|
| HEIGHT | 39cm 15.35" |
| WIDTH DIAMETER | 30cm 11.81" |
| LENGTH PROJECTION | 42cm 16.54" |
| WEIGHT | 2.7KG |
| LAMPHOLDER | E27 x 1 |
| MAX WATTAGE | 6.5W x 1 |
| VOLTAGE | 220/240v |
| IP RATING | 65 |
| CLASS PROTECTION | II |
| SHADE | GL025 GLWP02 |
| FLEX BAR CHAIN LENGT | n/a |
| CABLE TYPE | - |

Fixing Bracket MLWB17 | Antique Brass









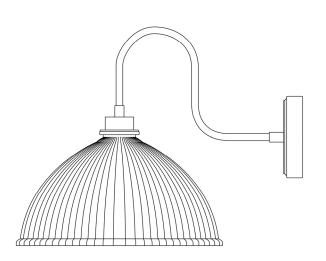


MLBWL054ANTSLVCL

Antique Silver







| MATERIAL | Brass Glass |
|--------------------------|---------------|
| HEIGHT | 39cm 15.35" |
| WIDTH DIAMETER | 30cm 11.81" |
| LENGTH PROJECTION | 42cm 16.54" |
| WEIGHT | 2.7KG |
| LAMPHOLDER | E27 x 1 |
| MAX WATTAGE | 6.5W x 1 |
| VOLTAGE | 220/240v |
| IP RATING | 65 |
| CLASS PROTECTION | П |
| SHADE | GL025 GLWP01 |
| FLEX BAR CHAIN LENGT | n/a |
| CABLE TYPE | - |

Fixing Bracket MLWB17 | Antique Silver







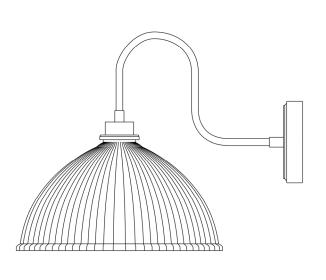


MLBWL054ANTSLVOP

Antique Silver







| MATERIAL | Brass Glass |
|--------------------------|---------------|
| HEIGHT | 39cm 15.35" |
| WIDTH DIAMETER | 30cm 11.81" |
| LENGTH PROJECTION | 42cm 16.54" |
| WEIGHT | 2.7KG |
| LAMPHOLDER | E27 x 1 |
| MAX WATTAGE | 6.5W x 1 |
| VOLTAGE | 220/240v |
| IP RATING | 65 |
| CLASS PROTECTION | II |
| SHADE | GL025 GLWP02 |
| FLEX BAR CHAIN LENGT | n/a |
| CABLE TYPE | - |

Fixing Bracket MLWB17 | Antique Silver









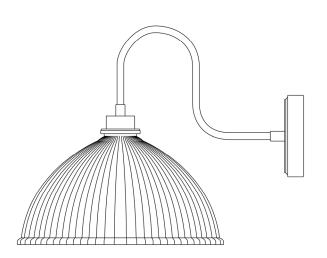


MLBWL054NATBRSCL

Natural Brass







| MATERIAL | Brass Glass |
|--------------------------|---------------|
| HEIGHT | 39cm 15.35" |
| WIDTH DIAMETER | 30cm 11.81" |
| LENGTH PROJECTION | 42cm 16.54" |
| WEIGHT | 2.7KG |
| LAMPHOLDER | E27 x 1 |
| MAX WATTAGE | 6.5W x 1 |
| VOLTAGE | 220/240v |
| IP RATING | 65 |
| CLASS PROTECTION | II |
| SHADE | GL025 GLWP01 |
| FLEX BAR CHAIN LENGT | n/a |
| CABLE TYPE | - |

Fixing Bracket MLWB17 | Natural Brass









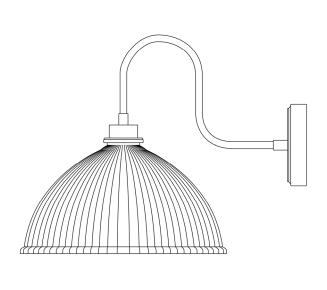


MLBWL054NATBRSOP

Natural Brass







| MATERIAL | Brass Glass |
|--------------------------|---------------|
| HEIGHT | 39cm 15.35" |
| WIDTH DIAMETER | 30cm 11.81" |
| LENGTH PROJECTION | 42cm 16.54" |
| WEIGHT | 2.7KG |
| LAMPHOLDER | E27 x 1 |
| MAX WATTAGE | 6.5W x 1 |
| VOLTAGE | 220/240v |
| IP RATING | 65 |
| CLASS PROTECTION | П |
| SHADE | GL025 GLWP02 |
| FLEX BAR CHAIN LENGT | n/a |
| CABLE TYPE | - |

Fixing Bracket MLWB17 | Natural Brass









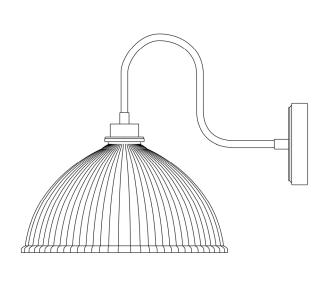


MLBWL054PCMBKCL

Matt Black







| MATERIAL | Brass Glass |
|--------------------------|---------------|
| HEIGHT | 39cm 15.35" |
| WIDTH DIAMETER | 30cm 11.81" |
| LENGTH PROJECTION | 42cm 16.54" |
| WEIGHT | 2.7KG |
| LAMPHOLDER | E27 x 1 |
| MAX WATTAGE | 6.5W x 1 |
| VOLTAGE | 220/240v |
| IP RATING | 65 |
| CLASS PROTECTION | П |
| SHADE | GL025 GLWP01 |
| FLEX BAR CHAIN LENGT | n/a |
| CABLE TYPE | - |

Fixing Bracket MLWB17 | Matt Black









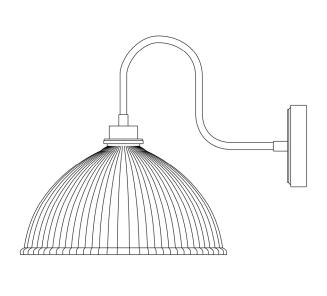


MLBWL054PCMBKOP

Matt Black







| MATERIAL | Brass Glass |
|--------------------------|---------------|
| HEIGHT | 39cm 15.35" |
| WIDTH DIAMETER | 30cm 11.81" |
| LENGTH PROJECTION | 42cm 16.54" |
| WEIGHT | 2.7KG |
| LAMPHOLDER | E27 x 1 |
| MAX WATTAGE | 6.5W x 1 |
| VOLTAGE | 220/240v |
| IP RATING | 65 |
| CLASS PROTECTION | 11 |
| SHADE | GL025 GLWP02 |
| FLEX BAR CHAIN LENGT | n/a |
| CABLE TYPE | - |

Fixing Bracket MLWB17 | Matt Black









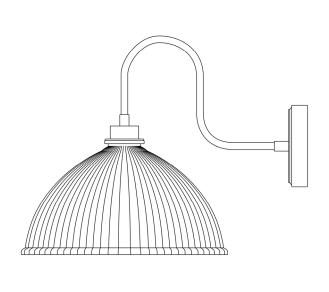


MLBWL054PCWTECL

White







| MATERIAL | Brass Glass |
|--------------------------|---------------|
| HEIGHT | 39cm 15.35" |
| WIDTH DIAMETER | 30cm 11.81" |
| LENGTH PROJECTION | 42cm 16.54" |
| WEIGHT | 2.7KG |
| LAMPHOLDER | E27 x 1 |
| MAX WATTAGE | 6.5W x 1 |
| VOLTAGE | 220/240v |
| IP RATING | 65 |
| CLASS PROTECTION | II |
| SHADE | GL025 GLWP01 |
| FLEX BAR CHAIN LENGT | n/a |
| CABLE TYPE | - |

Fixing Bracket MLWB17 | White









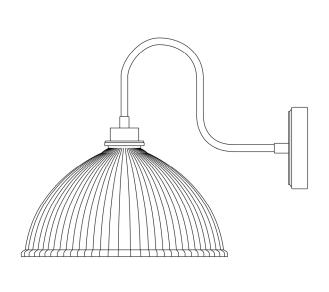


MLBWL054PCWTEOP

White







| MATERIAL | Brass Glass |
|--------------------------|---------------|
| HEIGHT | 39cm 15.35" |
| WIDTH DIAMETER | 30cm 11.81" |
| LENGTH PROJECTION | 42cm 16.54" |
| WEIGHT | 2.7KG |
| LAMPHOLDER | E27 x 1 |
| MAX WATTAGE | 6.5W x 1 |
| VOLTAGE | 220/240v |
| IP RATING | 65 |
| CLASS PROTECTION | II |
| SHADE | GL025 GLWP02 |
| FLEX BAR CHAIN LENGT | n/a |
| CABLE TYPE | - |

Fixing Bracket MLWB17 | White









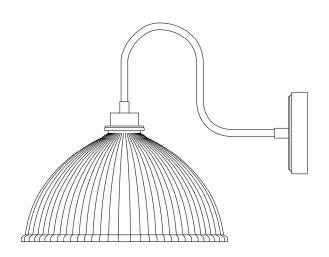


MLBWL054POLBRSCL

Polished Brass







| MATERIAL | Brass Glass |
|--------------------------|---------------|
| HEIGHT | 39cm 15.35" |
| WIDTH DIAMETER | 30cm 11.81" |
| LENGTH PROJECTION | 42cm 16.54" |
| WEIGHT | 2.7KG |
| LAMPHOLDER | E27 x 1 |
| MAX WATTAGE | 6.5W x 1 |
| VOLTAGE | 220/240v |
| IP RATING | 65 |
| CLASS PROTECTION | II |
| SHADE | GL025 GLWP01 |
| FLEX BAR CHAIN LENGT | n/a |
| CABLE TYPE | - |

Fixing Bracket MLWB17 | Polished Brass









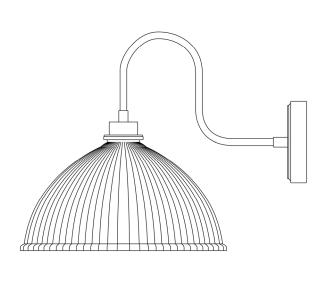


MLBWL054POLBRSOP

Polished Brass







| MATERIAL | Brass Glass |
|--------------------------|---------------|
| HEIGHT | 39cm 15.35" |
| WIDTH DIAMETER | 30cm 11.81" |
| LENGTH PROJECTION | 42cm 16.54" |
| WEIGHT | 2.7KG |
| LAMPHOLDER | E27 x 1 |
| MAX WATTAGE | 6.5W x 1 |
| VOLTAGE | 220/240v |
| IP RATING | 65 |
| CLASS PROTECTION | II |
| SHADE | GL025 GLWP02 |
| FLEX BAR CHAIN LENGT | n/a |
| CABLE TYPE | - |

Fixing Bracket MLWB17 | Polished Brass









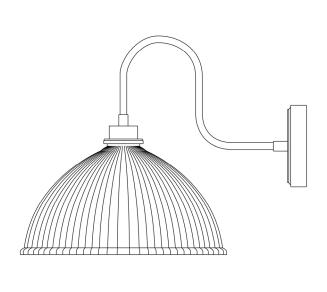


MLBWL054SATBRSCL

Satin Brass







| MATERIAL | Brass Glass |
|--------------------------|---------------|
| HEIGHT | 39cm 15.35" |
| WIDTH DIAMETER | 30cm 11.81" |
| LENGTH PROJECTION | 42cm 16.54" |
| WEIGHT | 2.7KG |
| LAMPHOLDER | E27 x 1 |
| MAX WATTAGE | 6.5W x 1 |
| VOLTAGE | 220/240v |
| IP RATING | 65 |
| CLASS PROTECTION | II |
| SHADE | GL025 GLWP01 |
| FLEX BAR CHAIN LENGT | n/a |
| CABLE TYPE | - |

Fixing Bracket MLWB17 | Satin Brass









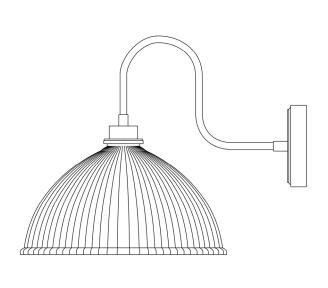


MLBWL054SATBRSOP

Satin Brass







| MATERIAL | Brass Glass |
|--------------------------|---------------|
| HEIGHT | 39cm 15.35" |
| WIDTH DIAMETER | 30cm 11.81" |
| LENGTH PROJECTION | 42cm 16.54" |
| WEIGHT | 2.7KG |
| LAMPHOLDER | E27 x 1 |
| MAX WATTAGE | 6.5W x 1 |
| VOLTAGE | 220/240v |
| IP RATING | 65 |
| CLASS PROTECTION | II |
| SHADE | GL025 GLWP02 |
| FLEX BAR CHAIN LENGT | n/a |
| CABLE TYPE | - |

Fixing Bracket MLWB17 | Satin Brass





